

Protecting and improving the nation's health

Quarterly Epidemiological Commentary: mandatory MRSA, MSSA and Gramnegative bacteraemias, and C. difficile infection (data up to April - June 2019)

1 of 2

S. aureus (MRSA & MSSA) bacteraemia and C. difficile infections

MRSA bacteraemia

April - June 2018

April - June 2018

April - June 2018

April - June 2019

out of every 100,000 persons

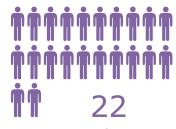
developed an MRSA bacteraemia

out of every 100,000 persons developed an MRSA bacteraemia

MSSA bacteraemia

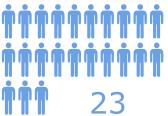


out of every 100,000 persons developed an MSSA bacteraemia April - June 2019

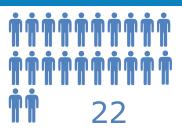


out of every 100,000 persons developed an MSSA bacteraemia

C. difficile infection



out of every 100,000 persons developed a C. difficile infection April - June 2019



out of every 100,000 persons developed a C. difficile infection



Protecting and improving the nation's health

Quarterly Epidemiological Commentary: mandatory MRSA, MSSA and Gramnegative bacteraemias, and *C. difficile* infection (data up to April - June 2019)

2 of 2

Gram-negative bacteraemias (E. coli, Klebsiella spp. and P. aeruginosa)

P. aeruginosa bacteraemia

iiiiii7

April - June 2018

April - June 2019

iiiiiii 8

out of every

100,000 persons

developed a P. aeruginosa bacteraemia

out of every

100,000 persons

developed a P. aeruginosa bacteraemia

Klebsiella spp. bacteraemia



out of every

100,000 persons

developed a Klebsiella spp. bacteraemia

April - June 2019

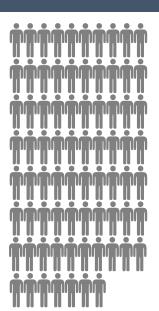


out of every

100,000 persons

developed a Klebsiella spp. bacteraemia

E. coli bacteraemia



April - June 2018

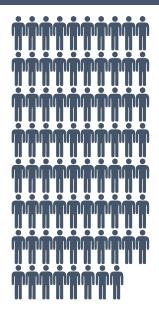
77

out of every
100,000 persons
developed an
E. coli bacteraemia

out of every
100,000 persons
developed an

April - June 2019

developed an *E. coli* bacteraemia



For the full report visit; https://www.gov.uk/government/statistics/mrsa-mssa-and-e-coli-bacteraemia-and-c-difficile-infection-quarterly-epidemiological-commentary

© Crown copyright 2019