


Winter Games and Activities

Games and Activities



Wordsearch


Can you find the 12 words associated with Santa's Reindeer below?

R	U	D	О	L	Р	н	н	E	U	F	н	R
V	В	В	D	0	N	N	E	R	Υ	L	Т	D
К	L	D	M	٧	N	L	V	х	Z	Υ	V	Α
R	ı	0	С	G	Υ	R	Υ	R	G	ı	Х	S
В	Т	V	Т	0	Х	Р	E	E	N	N	В	н
S	Z	ı	R	N	M	Т	R	С	-	G	R	E
Α	E	Х	E	G	Z	E	F	N	N	Н	V	R
G	N	E	М	U	С	Н	Т	R	н	A	D	F
V	ı	N	Z	N	Т	S	G	F	Y	ı	D	I
Z	E	Р	Α	S	Н	Z	D	I	L	К	0	v
R	Н	R	V	E	С	G	S	L	E	L	Р	F
х	Р	0	D	I	Р	U	С	U	N	L	L	х
U	В	E	Х	L	V	R	E	D	N	0	S	E

Blitzen Comet Cupid Dancer Dasher Donner Flying Prancer Red Nose Rudolph Sleigh Vixen







Wordsearch


Can you find the 12 words associated with Hanukkah below?

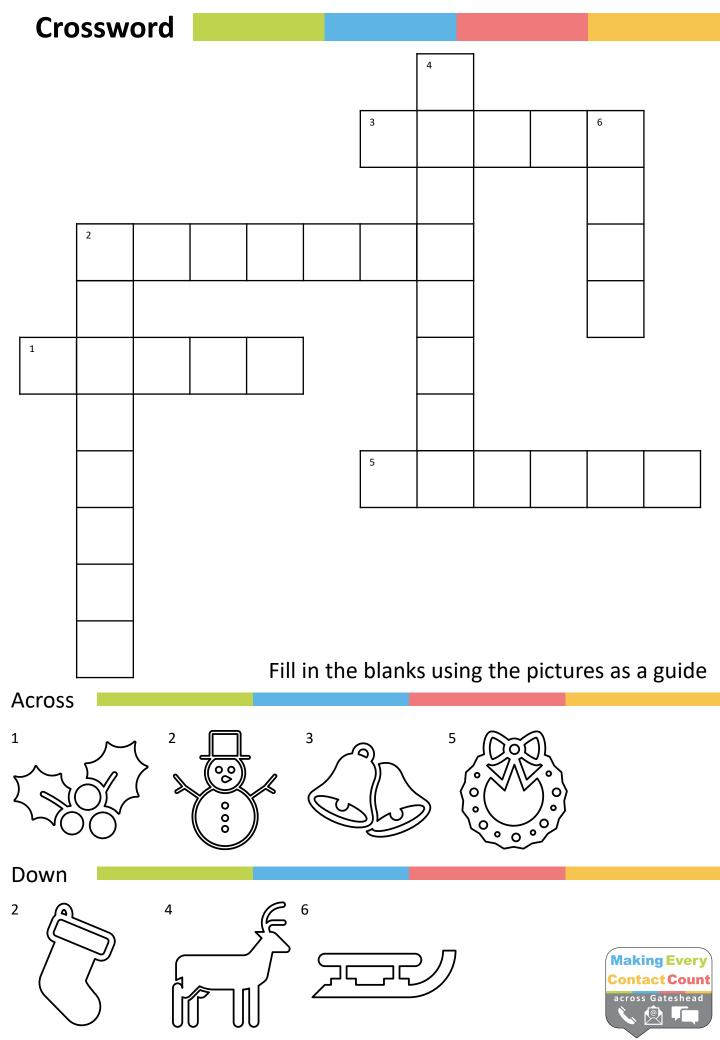
S	К	Т	В	Р	R	E	S	E	N	Т	S	Α
Т	S	E	К	Т	Α	L	Α	F	V	F	В	E
G	н	V	V	F	F	Т	В	M	E	E	Т	E
С	Α	N	D	L	E	S	R	Н	Р	S	L	В
К	Α	М	R	G	S	V	E	S	Α	Т	Р	Α
М	Υ	E	E	D	Т	L	F	Н	Н	ı	M	С
E	Т	Z	ı	M	R	P	Т	Α	L	V	М	С
N	L	Υ	D	M	Н	0	К	М	S	Α	Р	Α
0	F	G	E	L	Т	К	V	M	Α	L	L	М
R	0	V	L	N	U	Α	G	Α	Υ	В	F	F
Α	R	F	F	N	G	Н	G	S	Н	E	Т	Т
Н	U	К	Α	U	L	S	Т	Н	G	ı	L	S
Н	J	Н	L	К	Т	E	M	Р	L	E	ı	М

Candles Dreidel Festival Gelt Hanukkah Latkes Lights Maccabee Menorah Presents Shammash Temple

















Sled down the hill and find your way to the igloo avoiding obstacles along the way **Making Every**






Quiz

4	
1.	Which reindeer is said to be the most famous reindeer of all?
2.	What does Hanukkah mean in Hebrew?
3.	What do we celebrate on January 1st?
4.	What is the first name of the character Scrooge from a Christmas Carol?
5.	What country is Lapland located in?
6.	Why does Hanukkah last for eight nights?
7.	How many days are there in the month of December?
8.	True or false: a baby reindeer is known as a calf?
9.	What two colours are candy canes?
10.	What is Hanukkah also known as?







Colour Grid

1	1	1	1	1	1	1	1	0	1	1	1	1	1	1	1	1
1	1	1	1	1	1	1	1	0	1	1	1	1	1	1	1	1
1	1	1	1	1	1	1	1	0	1	1	1	1	1	1	1	1
1	1	1	1	1	3	3	3	3	3	3	3	1	1	1	1	1
1	1	1	1	1	3	3	3	3	3	3	3	1	1	1	1	1
1	1	1	1	1	3	3	0	0	3	3	3	1	1	1	1	1
1	1	1	1	1	3	3	3	3	0	3	3	1	1	1	1	1
1	1	1	1	1	3	3	3	3	0	3	3	1	1	1	1	1
1	1	1	1	1	3	3	3	3	0	3	3	1	1	1	1	1
1	1	1	1	1	3	3	3	3	0	3	3	1	1	1	1	1
1	1	1	1	1	3	3	3	3	0	3	3	1	1	1	1	1
2	2	2	2	2	3	3	0	0	0	3	3	2	2	2	2	2
2	2	2	2	2	3	3	3	3	3	3	3	2	2	2	2	2
2	2	2	2	2	3	3	3	3	3	3	3	2	2	2	2	2
2	2	2	2	2	2	3	3	3	3	3	2	2	2	2	2	2
2	2	2	2	2	2	2	3	3	3	2	2	2	2	2	2	2
2	2	2	2	2	2	2	2	3	2	2	2	2	2	2	2	2

Grab your pens and pencils to colour in the above grid, using the key below, to find out what four-sided spinning top is played during the Jewish holiday of Hanukkah.

0 = White

1 = Green


2 = Blue

3 = Brown









Colour Grid

1	2	1	1	2	1	1	1	1	1	1	1	2	1	1	2	1
1	2	1	1	2	1	1	1	1	1	1	1	2	1	1	2	1
1	2	2	2	2	1	1	1	1	1	1	1	2	2	2	2	1
1	1	2	1	1	1	1	1	1	1	1	1	1	1	2	1	1
1	1	2	2	2	2	2	2	2	2	2	2	2	2	2	1	1
1	1	2	2	2	2	2	2	2	2	2	2	2	2	2	1	1
1	1	1	2	0	0	2	2	2	2	2	0	0	2	1	1	1
1	1	1	2	0	0	2	2	2	2	2	0	0	2	1	1	1
1	1	1	2	2	2	2	2	2	2	2	2	2	2	1	1	1
1	1	1	2	2	2	2	2	2	2	2	2	2	2	1	1	1
1	1	1	2	2	2	2	3	3	3	2	2	2	2	1	1	1
1	1	1	2	2	2	2	3	3	3	2	2	2	2	1	1	1
1	1	1	2	2	2	2	3	3	3	2	2	2	2	1	1	1
1	1	1	2	2	0	2	2	2	2	2	0	2	2	1	1	1
1	1	1	1	2	2	0	0	0	0	0	2	2	1	1	1	1
1	1	1	1	1	2	2	2	2	2	2	2	1	1	1	1	1
1	1	1	1	1	1	1	2	2	2	1	1	1	1	1	1	1

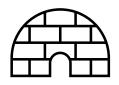
Grab your pens and pencils to colour in the above grid, using the key below, to find out who is hiding in this grid

0 = Black

1 = Blue

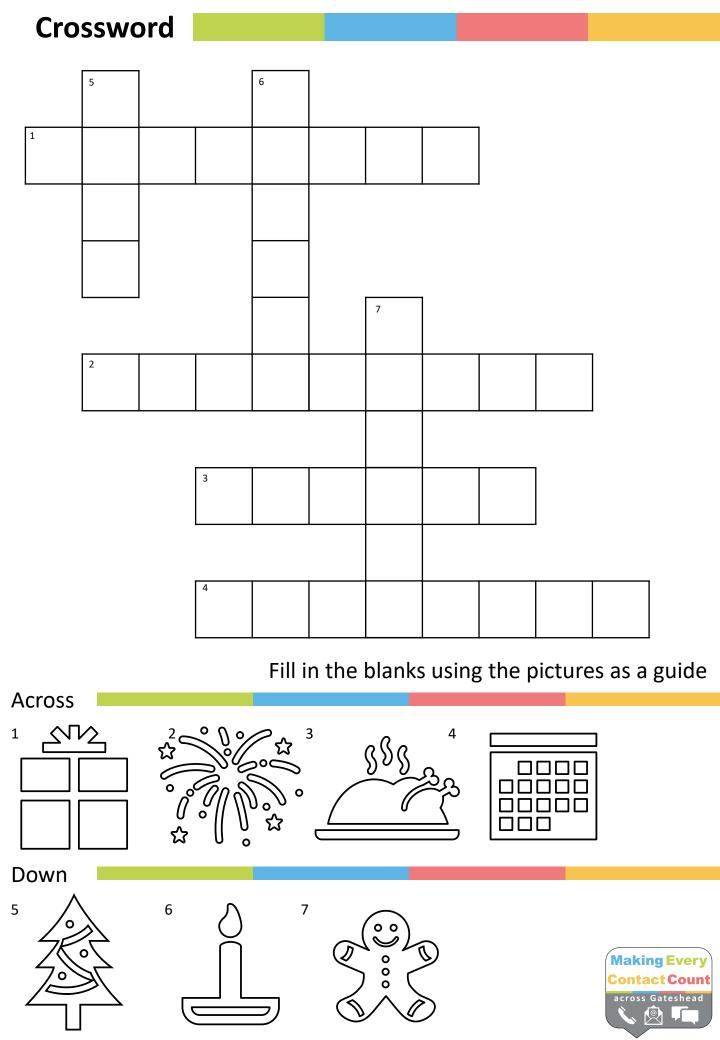
2 = Brown

3 = Red







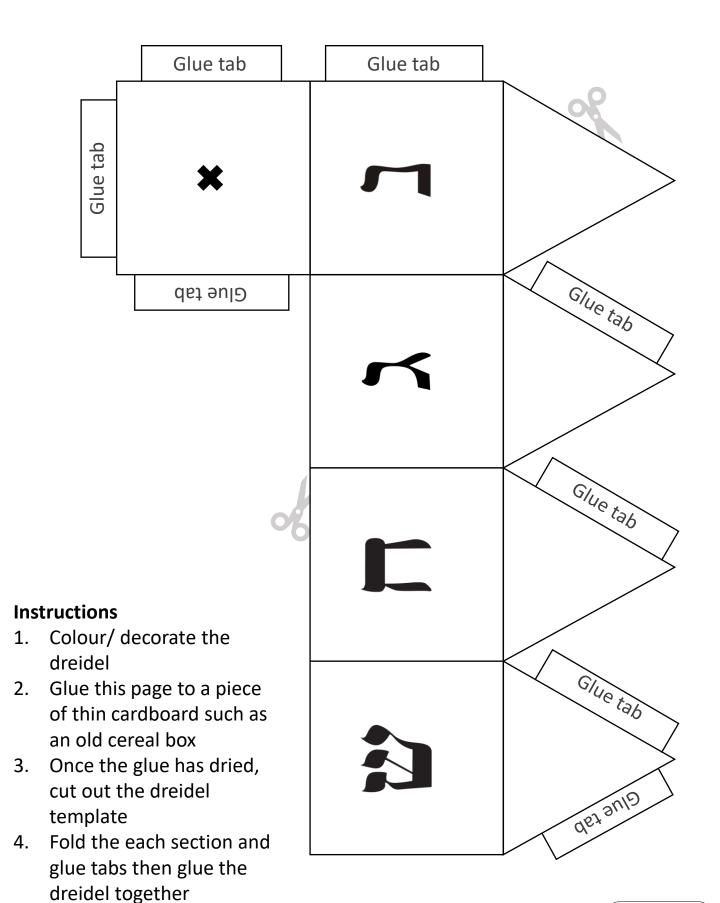


Hanukkah Dreidel

5.

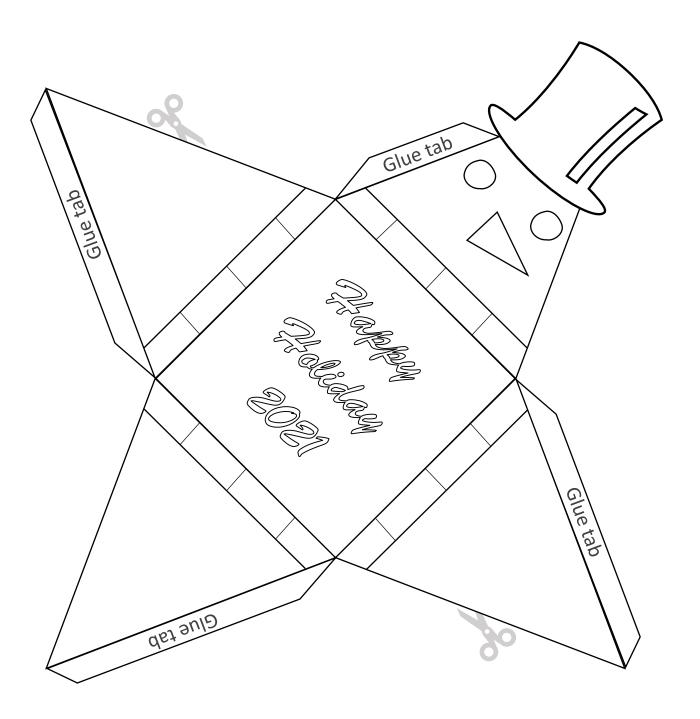
Poke a hole in the top (X) and slide a pencil or straw

through the top





Snowman Decoration




Instructions

- 1. Colour/ decorate the snowman
- 2. Carefully cut around the decoration
- 3. Fold the glue tabs and spread glue on each tab
- 4. Fold the triangle sides together into a pyramid shape using the tabs to glue the sides together.
- 5. Keep the snowmans hat sticking out as you glue together.





Reindeer Decoration



Instructions

- 1. Colour/ decorate the reindeer
- 2. Carefully cut around the decoration
- 3. Fold the glue tabs and spread glue on each tab
- 4. Fold the triangle sides together into a pyramid shape using the tabs to glue the sides together.
- 5. Keep the reindeers antlers sticking out as you glue together.





Festive Food Ideas




Strawberry Santa

remove the top of the strawberries and then dig out the inside. Keep the tops as these are used for the hats! mix cream cheese with icing sugar and vanilla essence to taste. Beat until creamy. Pipe the mixture inside the strawberry. Stick Santa's hat on and then pipe on a small pom-pom to the top and add buttons to his front.

Cheesy Rudolph

Add pretzels for antlers, currants for eyes and red peppers for the all-important red nose to soft cheese triangles.



Penguin Sandwich

Cut large circles from a prepared sandwich for the penguin and decorate with blueberries for the eyes, carrot for the beak and feet, cucumber for the wings and a slice of banana for the tummy. Add a half slice of banana along with half a strawberry and a halved grape for the hat.

Online Activities

Printable Colouring Pages



www.crayola.com/free-coloringpages/holidays/christmascoloring-pages/

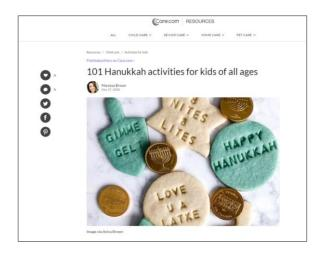
Coloring Page Categories: Browns Coloring Page Categories Chanukah (first night) Income at 1 to State of the Coloring Page Categories of the Chanukah Binge Board No. 5 Firms 2014 Chanukah Binge Board No. 4 Chanukah Binge Board No. 3 Firms 2014 Chanukah Binge Board No. 2 Firms 2014 Chanukah Binge Board No. 2

www.crayola.com/free-coloringpages/holidays/chanukah-firstnight-coloring-pages/

Party Games



www.countryliving.com/entertai ning/g1198/christmas-kidstable-ideas/

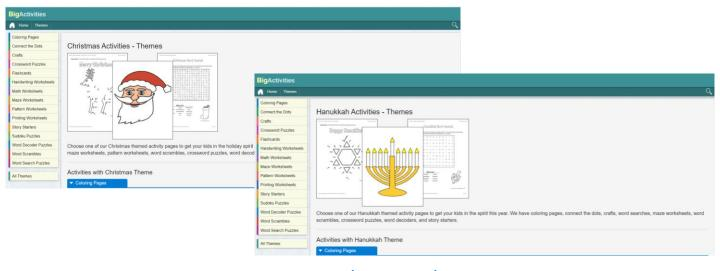


www.care.com/c/stories/3633/ 101-hanukkah-activities-forkids/







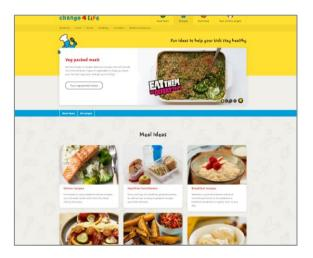


Christmas: www.bigactivities.com/themes/christmas.php
Hanukkah: www.bigactivities.com/themes/hanukkah.php

Seasonal Recipes



www.bbc.co.uk/food/occasions/christmas



www.nhs.uk/change4life/recipes



www.bbc.co.uk/food/occasions/hanukkah



Arts, Crafts, Rhyme time, E-Books and more available from Gateshead Libraires

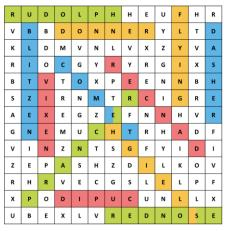
www.gateshead.gov.uk/Libraries





Answer Sheet

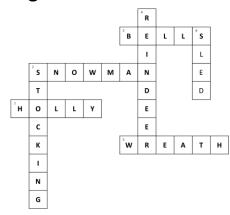
Page 5



Page 7

s	к	т	В	Р	R	Ε	s	E	N	т	s	А
т	S	E	К	т	Α	L	А	F	v	F	В	E
G	н	v	v	F	F	т	В	М	E	Ε	т	Ε
С	А	N	D	L	E	s	R	н	Р	s	L	В
K	Α	м	R	G	s	v	E	s	А	т	Р	А
М	Y	E	E	D	т	L	F	н	н	1	м	С
E	Т	z	1	м	R	Р	т	A	L	v	м	С
N	L	Y	D	м	н	o	К	М	s	А	Р	Α
0	F	G	E	L	т	К	v	М	А	L	L	М
R	0	v	L	N	U	А	G	Α	Υ	В	F	F
Α	R	F	F	N	G	н	G	S	н	E	т	т
н	U	к	A	U	L	s	т	н	G	1	L	s
н	J	н	L	к	т	E	м	Р	L	Ε	ı	м

Page 9

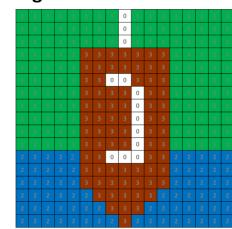


Page 11 Page 13

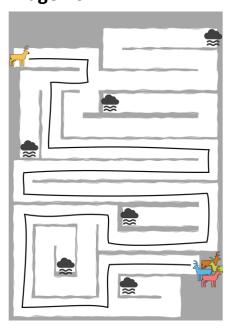


- 2. Dedication
- 3. New Years Day
- 4. Ebenezer
- 5. Finland
- 6. To mark how long the holy light burned
- 7. 31
- 8. True
- 9. White and Red
- 10. The Festival of Lights


Page 15



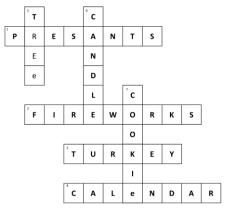
Page 16



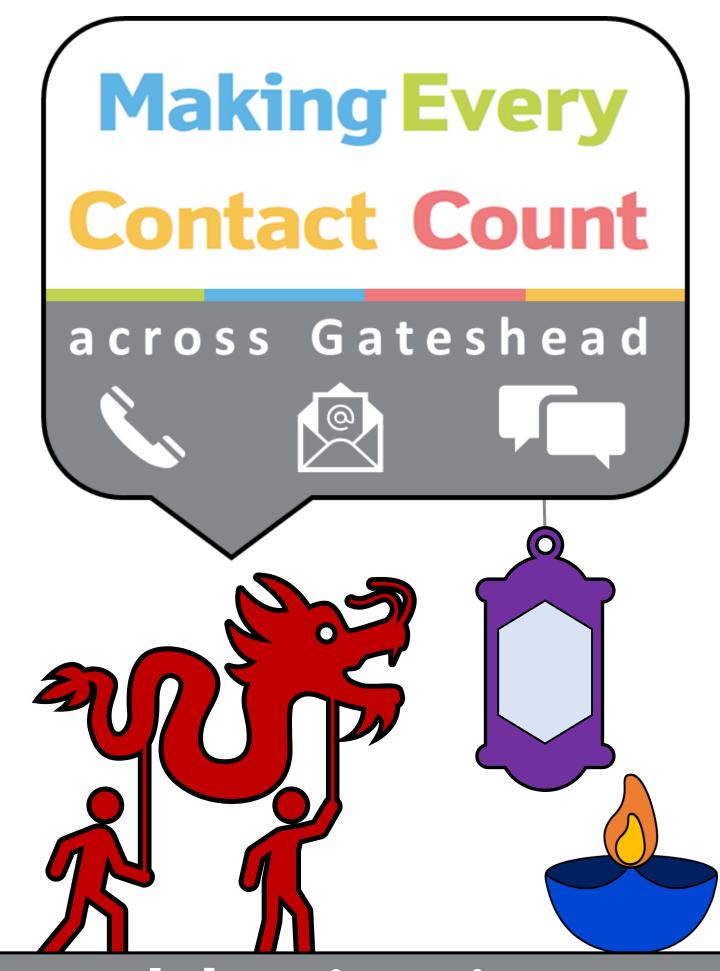
Page 17




Page 18








Celebrations in 2021




February: Chinese New Year







April: Easter



May/ July: Eid al-Fitr/ al-adha







November: Diwali

Printing Tips

Back to back printing

You should be able to print this document back to back from most printers. This will save paper by printing 2 pages on 1 A4 sheet of paper. Some printers will require you to print 1 side first then reload the pages in your printer so it can print the other side.

Print in black and white/ grey scale

We have made this booklet in full colour but if you are running low on colour ink you can print the entire booklet in Black and white/ grey scale in from your printer settings.

Print as a booklet

In your printer settings you should be able to select to print this document as a booklet. This will print 4 pages of the document on 1 A4 sheet of paper back to back.

Only print what you need.

You may only wish to print some of the pages in this booklet. You can do this in your printer settings. You can print a range of pages by writing page numbers in the box provided like this:

2-6, this will print pages 2, 3, 4, 5 and 6.

You can print specific pages by writing page numbers in the box provided like this:

2, 4, 6 this will only print pages 2, 4 and 6.



